

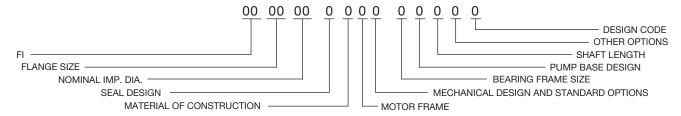
# **Replacement Parts List**

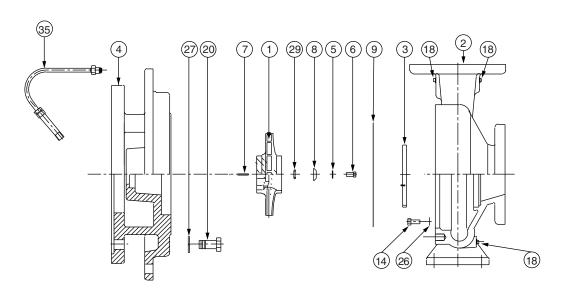
304-471

### FI 2509 & 2509C

SUPERSEDES: June 1, 2012 EFFECTIVE: April 1, 2013

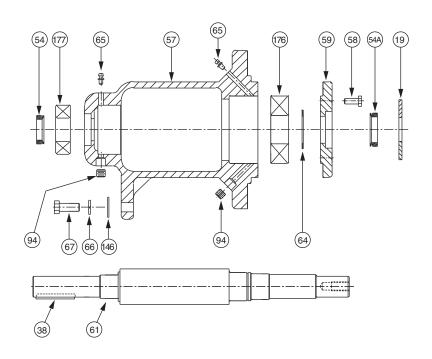
#### WHEN SELECTING AND ORDERING PARTS, ALWAYS REFER TO SERIAL NUMBER ON NAMEPLATE





	ITEM	NO		FI 2509	FI 2509C	FI 2509C		
		NO.	DESCRIPTION	BEARING FRAME	BEARING FRAME	BEARING FRAME		
	NO.	REQ.	BESONII HON	J	Н	J		
	1	1	IMPELLER (CI)	953-1068RP	953-4316RP	953-4315RP		
	1	1	IMPELLER (BRZ)	953-1069RP	953-4314RP	953-4313RP		
	2	1	CASING (125#)(NO W/R)	953-1074RP	953-4201RP	953-4201RP		
[	2	1	CASING (250#)(NO W/R)	953-1247RP	953-4202RP	953-4202RP		
	2	1	CASING (125#)(BRZ W/R)	953-2304RP	953-4203RP	953-4203RP		
ĺ	2	1	CASING (250#)(BRZ W/R)	953-2305RP	953-4204RP	953-4204RP		
[	3	1(W/R)	WEAR RING (BRZ)	953-1076RP	953-1076RP	953-1076RP		
	4	1	COVER, 125#	953-900RP	953-4347RP	953-4220RP		
	4	'	COVER, 250#	953-900RP	953-4377RP	953-4379RP		
	5	1	DOWDY WASHER	951-2579RP	951-2578RP	951-2579RP		
[	6	1	IMPELLER BOLT (SST)	1/2NCX1-1/2LG	3/8NC X 2LG	1/2NC X 1-1/2LG		
[	7	1	IMPELLER KEY (SST)	1/4X1/4X2LG	3/16X3/16X1-1/2LG	1/4X1/4X2LG		
	8	1	IMPELLER WASHER	953-829RP	953-828RP	953-829RP		
	9	1	GASKET (CASING)	953-1009RP	953-4383RP	953-4383RP		
	14	12	CASING BOLT (ST)	3/8NC X 1LG	3/8NCX1-1/4LG	3/8NCX1-1/4LG		
	18	3	PIPE PLUG (STEEL)	1/4 NPT	1/4 NPT	1/4 NPT		
<u> </u>	26	12	CASING WASHER (ZN)	3/8	3/8	3/8		
REV	29	1	IMPELLER O-RING	953-759RP	953-830RP	953-759RP		
=[	20	4	BEARING FRAME BOLT	1/2NCX1-1/4LG	3/8NCX1LG	1/2NCX1-1/4LG		
AW-111	27	4	BEARING FRAME WASHER	1/2	3/8	1/2		
\{\bar{\bar{\bar{\bar{\bar{\bar{\ba	35	1	TUBE KIT	951 – 1547RP	951-1547RP	951-1547RP		

# FI 'H' Frame Replacement Parts

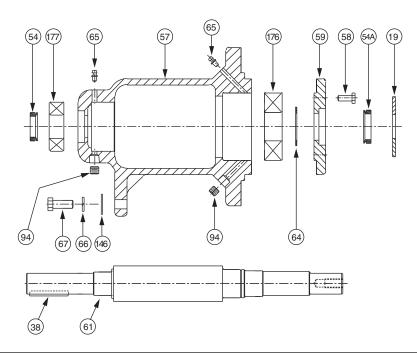


	<b>'</b> ⊦	H' BEA	ARING FRAME	STANDARD SEALED BEARINGS	OPTIONAL GREASEABLE BEARINGS	
	ITEM NO	NO. REQ.	DESCRIPTION	PART NO.	PART NO.	REMARKS
	19	1	FRAME ASSEMBLY (CS)	953-2218RP	953-2219RP	CARBON STEEL SHAFT
	19	1	FRAME ASSEMBLY (SS)	953-2224RP	953-2225RP	STAINLESS STEEL SHAFT
	57	1	HOUSING	953-2205RP	953-2200RP	
	61	1	SHAFT (CS)	953-2202RP	953-2202RP	CARBON STEEL
	61	1	SHAFT (SS)	953-2204RP	953-2204RP	STAINLESS STEEL
	59	1	END CAP	953-2201RP	953-2201RP	
	67	1	BOLT, FOOT SUPPORT	10-215RP	10-215RP	
	66	1	LOCKWASHER, FOOT SUPPORT	14-101RP	14-101RP	
	146	1	FLAT WASHER, FOOT SUPPORT	14-316RP	14-316RP	
	38	1	KEY-SHAFT	13-103RP	13-103RP	
	176	1	BALL BEARING, FRONT (THRUST)	820-1039RP	820-067RP	
	177	1	BALL BEARING, REAR (RADIAL)	953-2216RP	951-2482RP	
	19	1	DEFLECTOR	900-043RP	900-043RP	
	64	1	RETAINING RING	15-125RP	15-125RP	
	58	4	HEX HEAD BOLT, END CAP	10-244RP	10-244RP	
ပ > [	54	1	V RING SEAL, REAR	953-1575-5RP	953-1575-5RP	
AW-701 REV C	54A	1	V RING SEAL, FRONT	953-1575-2RP	953-1575-2RP	
02-	65	2	GREASE FITTING		15-203RP	
{ [	94	2	PIPE PLUG		16-140RP	

AW-701 REV C

### FI 'J' Frame Replacement Parts

(for Bearing Frames manufactured after January 2003 - see note below)

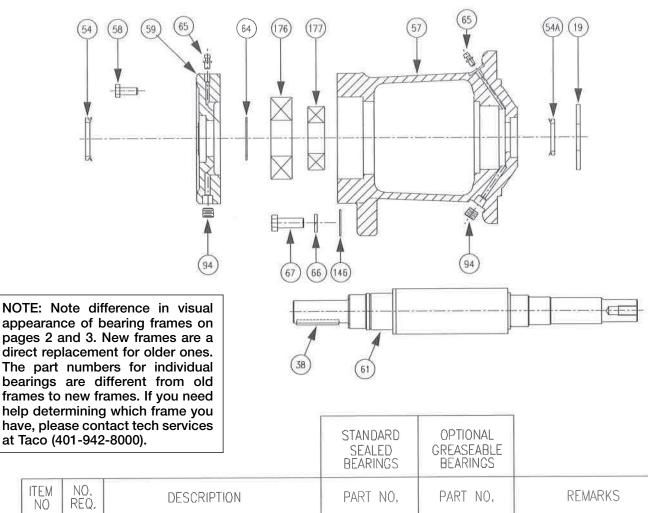


NOTE: Note difference in visual appearance of bearing frames on pages 2 and 3. New frames are a direct replacement for older ones. The part numbers for individual bearings are different from old frames to new frames. If you need help determining which frame you have, please contact tech services at Taco (401-942-8000).

		'J' B	EARING FRAME	STANDARD SEALED BEARINGS	OPTIONAL GREASEABLE BEARINGS	
	ITEM NO	NO. REQ.	DESCRIPTION	PART NO.	PART NO.	REMARKS
	19	1	FRAME ASSEMBLY (CS)	953-2214RP	953-2217RP	CARBON STEEL SHAFT
	19	1	FRAME ASSEMBLY (SS)	953-2222RP	953-2223RP	STAINLESS STEEL SHAFT
	57	1	HOUSING	953-2203RP	953-2196RP	
	61	1	SHAFT (CS)	953-2198RP	953-2198RP	CARBON STEEL
	61	1	SHAFT (SS)	953-2199RP	953-2199RP	STAINLESS STEEL
	59	1	END CAP	953-2197RP	953-2197RP	
	67	1	BOLT, FOOT SUPPORT	10-234RP	10-234RP	
	66	1	LOCKWASHER, FOOT SUPPORT	14-102RP	14-102RP	
	146	1	FLAT WASHER, FOOT SUPPORT	14-302RP	14-302RP	
	38	1	KEY-SHAFT	13-110RP	13-110RP	
	176	1	BALL BEARING, FRONT (THRUST)	953-2215RP	950-963RP	
	177	1	BALL BEARING, REAR (RADIAL)	951-5599RP	951-2491RP	
	19	1	DEFLECTOR	951-3040RP	951-3040RP	
	64	1	RETAINING RING	15-140RP	15-140RP	
	58	4	HEX HD BOLT-END CAP	10-207RP	10-207RP	
٥	54	1	V RING SEAL-REAR	953-1575-3RP	953-1575-3RP	
REV	54A	1	V RING SEAL-FRONT	953-1575-3RP	953-1575-3RP	
4W-717	65	2	GREASE FITTING		15-203RP	
AW-	94	2	PIPE PLUG		16-140RP	

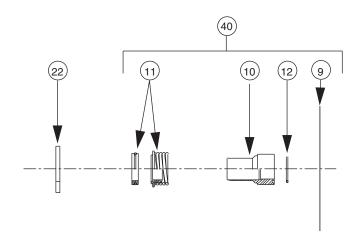
#### FI 'J' Frame Replacement Parts

(for Bearing Frames manufactured prior to February 2003 – see note below)



			BEAKING 5	DEARINGS	
ITEM NO	NO. REQ.	DESCRIPTION	PART NO,	PART NO.	REMARKS
19	1	FRAME ASSEMBLY (CS)	953-1571RP	953-1880RP	CARBON STEEL SHAFT
19	1	FRAME ASSEMBLY (SS)	953-1572RP	953-1881RP	STEEL STEEL SHAFT
57	1	HOUSING	953-1565RP	953-1866RP	
61	1	SHAFT (CS)	953-1658RP	953-1658RP	CARBON STEEL
61	1	SHAFT (SS)	953-1663RP	953-1663RP	STEEL STEEL
59	1	END CAP	953-1567RP	953-1869RP	
67	1	BOLT-FOOT SUPPORT	10-234RP	10-234RP	
66	1	LOCKWASHER-FOOT SUPPORT	14-102RP	14-102RP	
146	1	FLAT WASHER-FOOT SUPPORT	14-302RP	14-302RP	
38	1	KEY-SHAFT	13-110RP	13-110RP	
176	1	BALL BEARING-REAR (THRUST)	953-1871RP	951-155RP	
177	1	BALL BEARING-FRONT (RADIAL)	953-1876RP	862-101RP	
19	1	DEFLECTOR	951-3040RP	951-3040RP	
64	1	RETAINING RING	15-127RP	15-127RP	
58	4	HEX HD BOLT-END CAP	10-227RP	10-227RP	
54	1	V RING SEAL-REAR	953-1575-3RP	953-1575-3RP	
54A	1	V RING SEAL-FRONT	953-1575-4RP	953-1575-4RP	
65	2	GREASE FITTING	/	15-203RP	
94	2	PIPE PLUG		16-140RP	

# FI Series Seal Replacement Parts (EPT)



1206, 1506,

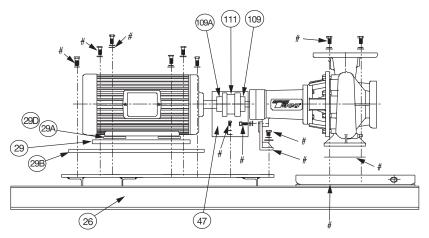
2506

				2500			2000					
				1207, 1507 2007	2507, 3007, 4075, 4007, 5007		1207, 1507 2007	2507, 3007, 4075, 4007, 5007				
					2508			2508				
				1209C 2009C 2509C	1509, 2009, 2009C, 2509, 2509C, 3009, 4009, 5009, 5095, 6009		1209C 2009C 2509C	1509, 2009, 2009C, 2509, 2509C, 3009, 4009, 5009, 5095, 6009				
				2510C	2510		2510C	2510				
					1511, 2511, 3011, 4011, 4011C 5011, 6011			1511, 2511, 3011, 4011, 4011C 5011, 6011				
					2513, 3013 4013	5013, 6013		2513, 3013 4013	5013, 6013			
	ITEM	NA			BEARING FRAME			BEARING FRAME				
	NO,		DESCRIPTION	Н	J	L	Н	J	L			
		INLW,			HANICAL DESIGN			ANICAL DESIGN (				
	9	1	GASKET (CASING)	SEE PAGE 1	SEE PAGE 1	SEE PAGE 1	SEE PAGE 1	SEE PAGE 1	SEE PAGE 1			
	10	1	SLEEVE (SS)	953-1118RP	953-1170RP	953-1172RP	953-1892RP	953-1891RP	953-1890RP			
	10	1	SLEEVE (BRZ)	953-1119RP	953-1171RP	953-1173RP	953-1861RP	953-1887RP	953-1888RP			
	11	1	SEAL (TYPE B)	951 – 3157RP	951-3158RP	951-2966RP	951-3766RP	951-5158RP	951-5151RP			
	11	1	SEAL (TYPE D)	951 – 3159RP	951-3160RP	951-2967RP	951 – 3781RP	951-5159RP	951-5152RP			
	11	1	SEAL (TYPE E)	951-3161RP	951-3162RP	951-2968RP	951-3782RP	951-5160RP	951-5153RP			
	12	1	SLEEVE "O"-RING	592-525RP	951-3042RP	951-5277RP	592-525RP	951-3042RP	951-5277RP			
	22	1	DEFLECTOR DEFLECTOR	900-043RP	951 – 3040RP	951 – 3065RP	900-043RP	951-3040RP	951 – 3065RP			
_	40	1	SEAL KIT (TYPE B) SS	953-1549-1RP	953-1549-4RP	953-1549-14RP 953-1549-14BRP	953-1549-7RP	953-1549-10RP 953-1549-10BRP	953-1549-17RP			
	40 40	1	SEAL KIT (TYPE B) BRZ SEAL KIT (TYPE D) SS	953-1549-1BRP 953-1549-2RP	953-1549-46KP 953-1549-5RP	953-1549-14BRP	953-1549-76RP 953-1549-8RP	953-1549-10BRP	953-1549-17BRP			
. RE	40	1		953-1549-2RP		953-1549-15BRP			953-1549-18BRP			
AW-698 REV	40	1		953-1549-3RP	953-1549-6RP	953-1549-16RP	953-1549-9RP	953-1549-12RP	953-1549-19RP			
	40	1	SEAL KIT (TYPE E) BRZ					953-1549-12BRP				
Q.	TU	- 1	JUNE THE CHILL IN DIVE	ווועט ויייו יייי	200 1013 0010	ווטטו טוטוו	וווטע נדטו טטען	1010 1010 1ZDI/I	1000 1010 1010			

1206, 1506,

2506

# **Motor Replacement Parts**



# SEE FI BASE HARDWARE SPREAD SHEET FOR ALL PUMPS

NOTE: INCLUDE 'RP' AT END OF P/N

ITEM NO.	NO. REQ.	DESCRIPTION		FI 2509 MOTOR FRAMES (NEMA STD.) "T"												
INU.	L C/J		56	143T	145T	1B2T	184T	213T	215T	254T	256T	284TS		324TS	326TS	364TS
47	1	COUPLER GUARD		951-3076												
109	1	PUMP COUPLER HALF	-	953-2437	953-2437	953-2437	953-2437	953-2437	953-2437	953-2443	953-2443	953-2443	953-2450	953-2450	953-2458	953-2458
109A	1	MTR. COUPLER HALF	-	953-2433	953-2433	953-2435	953-2435	953-2437	953-2437	953-2445	953-2445	953-2445	953-2452	953-2454	953-2462	953-2462
111	1	COUPLER INSERT	-	953-2430												
*	1	OSHA COUPLER GUARD	-	953-1914												
26	1	BASE	-	953-2361	953-2361	953-2361	953-2361	953-2361	953-2361	953-2353	953-2353	953-2353	953-2353	953-2353	953-2353	953-2044
29	2	SPACER (1ST) MOTOR	-	951-5202				-	-	951-5206	951-5206	-	-	-	-	-
29B	2	SPACER (2ND) MOTOR	-	951-5201		-	-	-	-	-	-	-	-	-	-	-
29A	4	SPACER RD (1ST) MOTOR		-	-	953-2228	953-2228	-	-	-	-	953-2229	953-2229	-	-	-
29D	4	SPACER RD (2ND) MOTOR		-	-	_	-	-	-	953-2228	953-2228	-	-	-	-	-

ITEN		DESCRIPTION	FI 2509C MOTOR FRAMES (NEMA STD.) "T"													
NO.	REQ.	DEGUNIN HUIT	143T	145T	182T	184T	213T	215T (60 Hz)	215T (50 Hz)	254T	256T	284TS	286TS	324TS	326TS	364TS
47	1							951-3077								
109	1															953-2458
109/	1															953-2462
111	1															953-2455
ı *	1							953-1914								
<u>26</u>	1	BASE	953-4272	953-4272	953-4272	953-4272	953-4344	953-4344	953-4342	953-3428	953-3428	953-3428	953-3428	953-3428	953-3428	953-4352
29	2	SPACER (1ST) MOTOR	951-5201	951-5201	-	ı	-	-	-	951-5720	951-5720	951-5720	951-5720	ı	-	-
298	2	SPACER (2ND) MOTOR	-	ı	-	ı	-	-	-	-	ı	-	-	ı	-	-
7 29A	4	SPACER RD (1ST) MOTOR	-	-	_	1	953-2229	953-2229	-	953-2228	953-2228	-	-	-	_	-
29D	4	SPACER RD (2ND) MOTOR	-	-	-	_	-	-	-	-	-	-	-	_	-	-

