

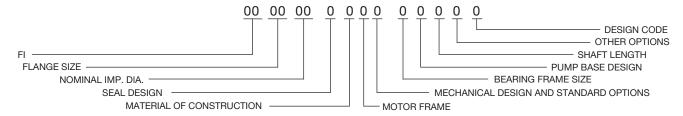
Replacement Parts List

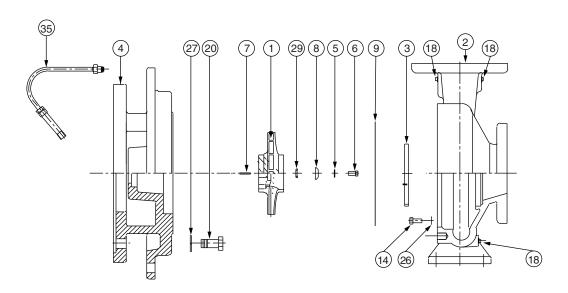
304-366

FI 1511 & 2511

SUPERSEDES: 304-366 March 1, 2012 EFFECTIVE: April 1, 2013

WHEN SELECTING AND ORDERING PARTS, ALWAYS REFER TO SERIAL NUMBER ON NAMEPLATE





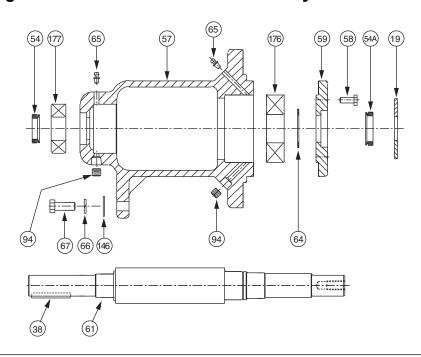
1 [1 1

	ITEM	NO		1511	2511		
		NO,	DESCRIPTION	BEARING FRAME	BEARING FRAME		
	NO.	REQ.	DESCRIPTION	J	J		
	1	1	IMPELLER (CI)	953-1098RP	953-1205RP		
	1	1	IMPELLER (BRZ)	953-1089RP	953-1206RP		
	2	1	CASING (125#)(NO W/R)	953-2403RP*	953-1211RP		
	2	1	CASING $(250\#)(N0 W/R)$	953-2404RP*	953-1250RP		
	2	1	CASING (125#)(BRZ W/R)	953-2405RP*	953-2318RP		
	2	1	CASING (250#)(BRZ W/R)	953-2406RP*	953-2319RP		
	3	1(W/R)	WEAR RING (BRZ)	953-1095RP	953-1212RP		
	5	1	DOWDY WASHER	951-2579RP	951-2578RP		
	6	1	IMPELLER BOLT (SST)	1/2NCX1-1/2LG	1/2NCX1-1/2LG		
	7 1		IMPELLER KEY (SST)	1/4X1/4X2LG	1/4X1/4X2LG		
	8	1	IMPELLER WASHER	953-829RP	953-828RP		
	9	1	GASKET (CASING)	953-1010RP	953-1010RP		
	14	12	CASING BOLT (ST)	1/2NCX1LG	1/2NCX1LG		
	18	3	PIPE PLUG (BRS)	1/4 NPT	1/4 NPT		
	26	12	CASING WASHER (ZN)	1/2	1/2		
Α	29	1	IMPELLER GASKÈT	953-759RP	953-759RP		
REV	4	1	COVER	953-906RP	953-1215RP		
	20	4	MOTOR BOLT	1/2NCX1-1/4LG	1/2NCX1-1/4LG		
AW-694	27	4	MOTOR WASHER	1/2	1/2		
A۸	35	1	TUBE KIT	951 – 1547RP	951-1547RP		

*1511 CASINGS ARE HYDRAULIC DESIGN "B"

FI 'J' Frame Replacement Parts

(for Bearing Frames manufactured after January 2003 - see note below)

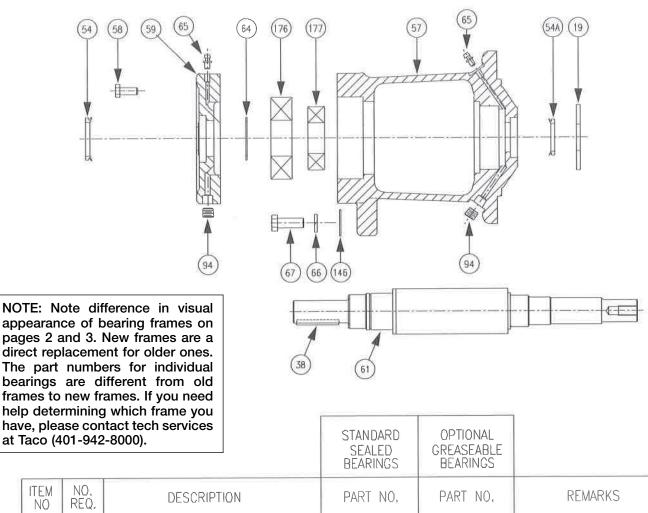


NOTE: Note difference in visual appearance of bearing frames on pages 2 and 3. New frames are a direct replacement for older ones. The part numbers for individual bearings are different from old frames to new frames. If you need help determining which frame you have, please contact tech services at Taco (401-942-8000).

		'J' B	EARING FRAME	STANDARD SEALED BEARINGS	OPTIONAL GREASEABLE BEARINGS	
	ITEM NO	NO. REQ.	DESCRIPTION	PART NO.	PART NO.	REMARKS
	19	1	FRAME ASSEMBLY (CS)	953-2214RP	953-2217RP	CARBON STEEL SHAFT
	19	1	FRAME ASSEMBLY (SS)	953-2222RP	953-2223RP	STAINLESS STEEL SHAFT
	57	1	HOUSING	953-2203RP	953-2196RP	
	61	1	SHAFT (CS)	953-2198RP	953-2198RP	CARBON STEEL
	61	1	SHAFT (SS)	953-2199RP	953-2199RP	STAINLESS STEEL
	59	1	END CAP	953-2197RP	953-2197RP	
	67	1	BOLT, FOOT SUPPORT	10-234RP	10-234RP	
	66	1	LOCKWASHER, FOOT SUPPORT	14-102RP	14-102RP	
	146	1	FLAT WASHER, FOOT SUPPORT	14-302RP	14-302RP	
	38	1	KEY-SHAFT	13-110RP	13-110RP	
	176	1	BALL BEARING, FRONT (THRUST)	953-2215RP	950-963RP	
	177	1	BALL BEARING, REAR (RADIAL)	951-5599RP	951-2491RP	
	19	1	DEFLECTOR	951-3040RP	951-3040RP	
	64	1	RETAINING RING	15-140RP	15-140RP	
	58	4	HEX HD BOLT-END CAP	10-207RP	10-207RP	
0	54	1	V RING SEAL-REAR	953-1575-3RP	953-1575-3RP	
REV	54A	1	V RING SEAL-FRONT	953-1575-3RP	953-1575-3RP	
AW-717	65	2	GREASE FITTING		15-203RP	
AW-	94	2	PIPE PLUG		16-140RP	

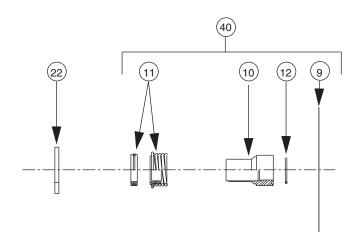
FI 'J' Frame Replacement Parts

(for Bearing Frames manufactured prior to February 2003 – see note below)



			BEAKING 5	DEARINGS	
ITEM NO	NO. REQ.	DESCRIPTION	PART NO,	PART NO.	REMARKS
19	1	FRAME ASSEMBLY (CS)	953-1571RP	953-1880RP	CARBON STEEL SHAFT
19	1	FRAME ASSEMBLY (SS)	953-1572RP	953-1881RP	STEEL STEEL SHAFT
57	1	HOUSING	953-1565RP	953-1866RP	
61	1	SHAFT (CS)	953-1658RP	953-1658RP	CARBON STEEL
61	1	SHAFT (SS)	953-1663RP	953-1663RP	STEEL STEEL
59	1	END CAP	953-1567RP	953-1869RP	
67	1	BOLT-FOOT SUPPORT	10-234RP	10-234RP	
66	1	LOCKWASHER-FOOT SUPPORT	14-102RP	14-102RP	
146	1	FLAT WASHER-FOOT SUPPORT	14-302RP	14-302RP	
38	1	KEY-SHAFT	13-110RP	13-110RP	
176	1	BALL BEARING-REAR (THRUST)	953-1871RP	951-155RP	
177	1	BALL BEARING-FRONT (RADIAL)	953-1876RP	862-101RP	
19	1	DEFLECTOR	951-3040RP	951-3040RP	
64	1	RETAINING RING	15-127RP	15-127RP	
58	4	HEX HD BOLT-END CAP	10-227RP	10-227RP	
54	1	V RING SEAL-REAR	953-1575-3RP	953-1575-3RP	
54A	1	V RING SEAL-FRONT	953-1575-4RP	953-1575-4RP	
65	2	GREASE FITTING	/	15-203RP	
94	2	PIPE PLUG		16-140RP	

FI Series Seal Replacement Parts (EPT)



			1206, 1506, 2506			1206, 1506, 2506		
			1207, 1507 2007	2507, 3007, 4075, 4007, 5007		1207, 1507 2007	2507, 3007, 4075, 4007, 5007	
				2508			2508	
			1209C 2009C 2509C	1509, 2009, 2009C, 2509, 2509C, 3009, 4009, 5009, 5095, 6009		1209C 2009C 2509C	1509, 2009, 2009C, 2509, 2509C, 3009, 4009, 5009, 5095, 6009	
			2510C	2510		2510C	2510	
				1511, 2511, 3011, 4011, 4011C 5011, 6011			1511, 2511, 3011, 4011, 4011C 5011, 6011	
				2513, 3013 4013	5013, 6013		2513, 3013 4013	5013, 6013
ITEM	NO			BEARING FRAME			BEARING FRAME	
	REQ.	DESCRIPTION	H	J HANICAL DESIGN	L L (125#)	H MECH	J ANICAL DESIGN (2	L L 250#)
9	1	GASKET (CASING)	SEE PAGE 1	SEE PAGE 1	SEE PAGE 1	SEE PAGE 1	SEE PAGE 1	SEE PAGE 1
10	1	SLEEVE (SS)	953-1118RP	953-1170RP	953-1172RP	953-1892RP	953-1891RP	953-1890RP
10	1	SLEEVE (BRZ)	953-1119RP	953-1171RP	953-1173RP	953-1861RP	953-1887RP	953-1888RP
11	1	SEAL (TYPE B)	951-3157RP	951-3158RP	951-2966RP	951-3766RP	951-5158RP	951-5151RP
11	1	SEAL (TYPE D)	951-3159RP	951-3160RP	951-2967RP	951-3781RP	951-5159RP	951-5152RP
11	1	SEAL (TYPE E)	951-3161RP	951-3162RP	951-2968RP	951-3782RP	951-5160RP	951-5153RP
12	1	SLEEVE "O"-RING	592-525RP	951 – 3042RP	951-5277RP	592-525RP	951-3042RP	951-5277RP
00	1	DEFLECTAD	000 04700	051 704000	DE1 ZOCEDD	000 047DD	051 Z040DD	OE1 ZOCEDD

951-3065RP

953-1549-14RP

953-1549-15RP

953-1549-16RP

953-1549-4BRP | 953-1549-14BRP

953-1549-5BRP | 953-1549-15BRP

953-1549-6BRP | 953-1549-16BRP

900-043RP

953-1549-7RP

953-1549-7BRP

953-1549-8RP

953-1549-8BRP

953-1549-9RP

953-1549-9BRP

951-3040RP

953-1549-10RP

953-1549-10BRP

953-1549-11RP

953-1549-11BRP

953-1549-12RP

953-1549-12BRP

951-3065RP

953-1549-17RP

953-1549-17BRP

953-1549-18RP

953-1549-18BRP

953-1549-19RP

1953-1549-19BRP

900-043RP

953-1549-1RP

953-1549-1BRP

953-1549-2RP

953-1549-2BRP

953-1549-3RP

953-1549-3BRP

DEFLECTOR

SEAL KIT (TYPE B) BRZ

SEAL KIT (TYPE E) SS

(TYPE B) SS

(TYPE D) SS

(TYPE D) BRZ

(TYPE E) BRZ

SEAL KIT

SEAL KIT

SEAL KIT

SEAL KIT

951-3040RP

953-1549-4RP

953-1549-5RP

953-1549-6RP

40

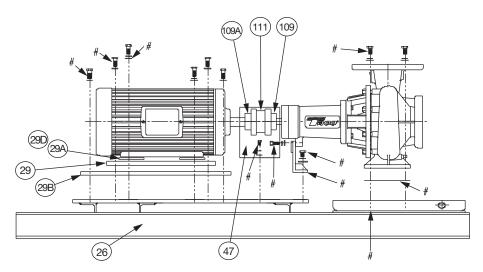
40

40

40

40

Motor Replacement Parts



SEE FI BASE HARDWARE SPREAD SHEET FOR ALL PUMPS

NOTE: INCLUDE 'RP' AT END OF P/N

ITEM NÖ.		DESCRIPTION		FI	1511	MOTO	R FRA	MES	(NEMA	STD.)	17—11	
INU.	REU.		143T	145T	1B2T	184T	213T	215T	254T	256T	284T	286T
47	1	COUPLER GUARD	-	951-3076							_	_
109	1	PUMP COUPLER HALF		953-2437							-	_
109A	1	MTR. COUPLER HALF		953-2433							-	_
111	1	COUPLER INSERT	-	953-2430						-	-	_
*	1	OSHA COUPLER GUARD	-	953-1914						-	-	-
26	1	BASE	-	953-2368	953-2368	953-2368	953-2368	953-2368	953-2372	-	-	_
29	2	SPACER (1ST) MOTOR	-	951-5202						-	-	-
29B	2	SPACER (2ND) MOTOR	-	951-5201						_	_	_
29A	4	SPACER RD (1ST) MOTOR			953-2228	953-2228		·	953-2228	·		

	ITEM		DESCRIPTION		FI	2511	MOTO	R FRA	MES	(NEMA	STD.)) "T" 284T 286T	
	NQ,	KEW,	223011111111	143T	145T	182T	184T	213T	215T	254T	256T	284T	286T
	47	1	COUPLER GUARD		951-3574						-	-	-
	109	1	PUMP COUPLER HALF	-	953-2437	953-2437	953-2437	953-2437	953-2437	953-2443	-	-	_
	109A	1	MTR COUPLER HALF							953-2445		-	-
	111	1	COUPLER INSERT	_	953-2430	953-2430	953-2430	953-2430	953-2430	953-2438	-	-	-
ًا ن	*	1	OSHA COUPLER GUARD		953-1915						-	-	-
REV	26	1	BASE							953-2363	-	-	-
9 9	29	2	SPACER (1ST) MOTOR	-	951-5202	951-5210	951-5210	951-5204	951-5204		-	-	-
AW-726	29B	2	SPACER (2ND) MOTOR	_	951-5201						_	_	_
\ \	29A	4	SPACER RD (1ST) MOTOR							953-2228			



TACO, INC., 1160 Cranston Street, Cranston, RI 02920 Telephone: (401) 942-8000 FAX: (401) 942-2360. **TACO (Canada), Ltd.**, 8450 Lawson Road, Unit #3, Milton, Ontario L9T 0J8. Telephone: 905/564-9422. FAX: 905/564-9436. Visit our web site at: http://www.taco-hvac.com