

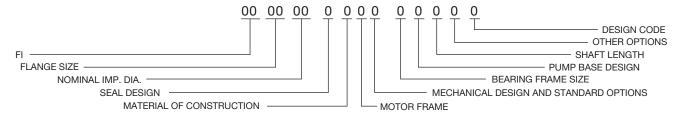
Replacement Parts List

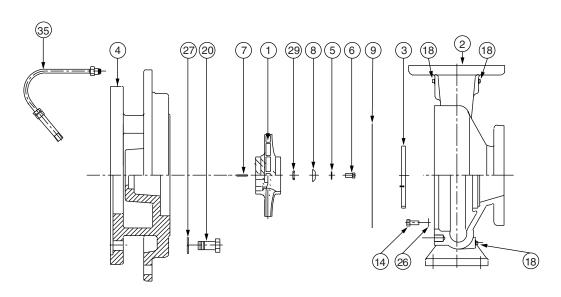
304-364

FI 1509, 3009 & 5009

SUPERSEDES: 304-364 April 1, 2012 EFFECTIVE: April 1, 2013

WHEN SELECTING AND ORDERING PARTS, ALWAYS REFER TO SERIAL NUMBER ON NAMEPLATE

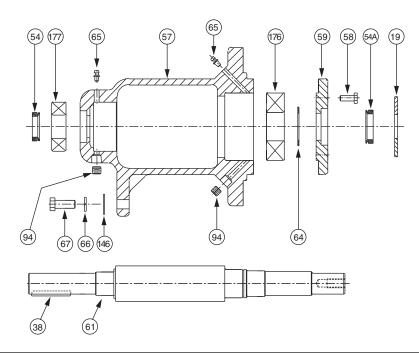




	ITEM	NO		FI 1509	FI 3009	FI 5009				
	NO.	NO. REQ.	DESCRIPTION	BEARING FRAME	BEARING FRAME	BEARING FRAME				
	NO.	IVLQ,		J	J	J				
	1	1	IMPELLER (CI)	953-1235RP	953-1038RP	953-1110RP				
	1	1	IMPELLER (BRZ)	953-1236RP	953-1040RP	953-1112RP				
	2	1	CASING $(125\#)(N0\ W/R)$	953-2399RP*	953-1035RP	953-1117RP				
	2	1	CASING $(250\#)(N0 \text{ W/R})$	953-2400RP*	953-1036RP	953-1248RP				
	2	1	CASING (125#)(BRZ W/R)	953-2401RP*	953-2306RP	953-2308RP				
	2	1	CASING (250#)(BRZ W/R)	953-2402RP*	953-2307RP	953-2309RP				
	3	1(W/R)	WEAR RING (BRZ)	953-1956RP	953-1387RP	LE5263-12RP				
	5	1	DOWDY WASHER	951-2579RP	951-2579RP	951-2579RP				
	6	1	IMPELLER BOLT (SST)	1/2NCX1-1/2LG 1/2NCX1-1/2LG 1/2NCX1-1/2LG						
	7	1	IMPELLER KEY (SST)	1/4X1/4X2LG	1/4X1/4X2LG	1/4X1/4X2LG				
	8	1	IMPELLER WASHER	953-829RP	953-829RP	953-829RP				
	9	1	GASKET (CASING)	953-1009RP	953-1009RP	953-1009RP				
	14	12	CASING BOLT (ST)	3/8NCX1LG	3/8NCX1LG	3/8NCX1LG				
	18	3	PIPE PLUG (STEEL)	1/4 NPT	1/4 NPT	1/4 NPT				
	26	12	CASING WASHER (ZN)	3/8	3/8	3/8				
0	29	1	IMPELLER GASKET	953-759RP	953-759RP	953-759RP				
Æ	4	1	COVER	953-1242RP	953-901RP	953-1129RP				
	20	4	BEARING FRAME BOLT	1/2NCX1-1/4LG	1/2NCX1-1/4LG	1/2NCX1-1/4LG				
4W-692	27	4	BEARING FRAME WASHER	1/2	1/2	1/2				
\{	35	1	TUBE KIT	951-1547RP	951 – 1547RP	951-1547RP				

FI 'J' Frame Replacement Parts

(for Bearing Frames manufactured after January 2003 - see note below)

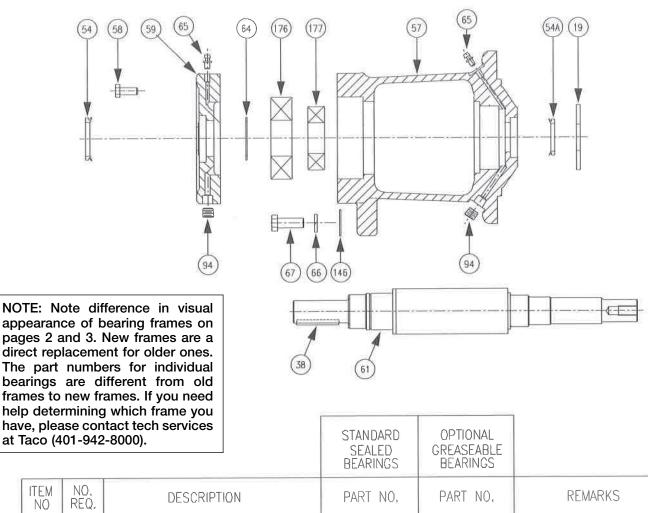


NOTE: Note difference in visual appearance of bearing frames on pages 2 and 3. New frames are a direct replacement for older ones. The part numbers for individual bearings are different from old frames to new frames. If you need help determining which frame you have, please contact tech services at Taco (401-942-8000).

		'J' B	EARING FRAME	STANDARD SEALED BEARINGS	OPTIONAL GREASEABLE BEARINGS	
	ITEM NO	NO. REQ.	DESCRIPTION	PART NO.	PART NO.	REMARKS
Ī	19	1	FRAME ASSEMBLY (CS)	953-2214RP	953-2217RP	CARBON STEEL SHAFT
	19	1	FRAME ASSEMBLY (SS)	953-2222RP	953-2223RP	STAINLESS STEEL SHAFT
	57	1	HOUSING	953-2203RP	953-2196RP	
	61	1	SHAFT (CS)	953-2198RP	953-2198RP	CARBON STEEL
	61	1	SHAFT (SS)	953-2199RP	953-2199RP	STAINLESS STEEL
	59	1	END CAP	953-2197RP	953-2197RP	
	67	1	BOLT, FOOT SUPPORT	10-234RP	10-234RP	
	66	1	LOCKWASHER, FOOT SUPPORT	14-102RP	14-102RP	
	146	1	FLAT WASHER, FOOT SUPPORT	14-302RP	14-302RP	
	38	1	KEY-SHAFT	13-110RP	13-110RP	
	176	1	BALL BEARING, FRONT (THRUST)	953-2215RP	950-963RP	
	177	1	BALL BEARING, REAR (RADIAL)	951-5599RP	951-2491RP	
	19	1	DEFLECTOR	951-3040RP	951-3040RP	
	64	1	RETAINING RING	15-140RP	15-140RP	
	58	4	HEX HD BOLT-END CAP	10-207RP	10-207RP	
	54	1	V RING SEAL-REAR	953-1575-3RP	953-1575-3RP	
REV	54A	1	V RING SEAL-FRONT	953-1575-3RP	953-1575-3RP	
AW-717	65	2	GREASE FITTING		15-203RP	
AW-	94	2	PIPE PLUG		16-140RP	

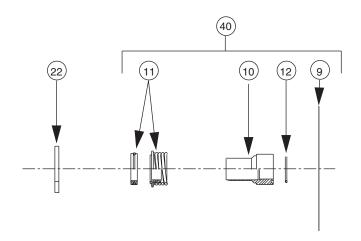
FI 'J' Frame Replacement Parts

(for Bearing Frames manufactured prior to February 2003 – see note below)



			BEAKING 5	DEARINGS	
ITEM NO	NO. REQ.	DESCRIPTION	PART NO,	PART NO.	REMARKS
19	1	FRAME ASSEMBLY (CS)	953-1571RP	953-1880RP	CARBON STEEL SHAFT
19	1	FRAME ASSEMBLY (SS)	953-1572RP	953-1881RP	STEEL STEEL SHAFT
57	1	HOUSING	953-1565RP	953-1866RP	
61	1	SHAFT (CS)	953-1658RP	953-1658RP	CARBON STEEL
61	1	SHAFT (SS)	953-1663RP	953-1663RP	STEEL STEEL
59	1	END CAP	953-1567RP	953-1869RP	
67	1	BOLT-FOOT SUPPORT	10-234RP	10-234RP	
66	1	LOCKWASHER-FOOT SUPPORT	14-102RP	14-102RP	
146	1	FLAT WASHER-FOOT SUPPORT	14-302RP	14-302RP	
38	1	KEY-SHAFT	13-110RP	13-110RP	
176	1	BALL BEARING-REAR (THRUST)	953-1871RP	951-155RP	
177	1	BALL BEARING-FRONT (RADIAL)	953-1876RP	862-101RP	
19	1	DEFLECTOR	951-3040RP	951-3040RP	
64	1	RETAINING RING	15-127RP	15-127RP	
58	4	HEX HD BOLT-END CAP	10-227RP	10-227RP	
54	1	V RING SEAL-REAR	953-1575-3RP	953-1575-3RP	
54A	1	V RING SEAL-FRONT	953-1575-4RP	953-1575-4RP	
65	2	GREASE FITTING	/	15-203RP	
94	2	PIPE PLUG		16-140RP	

FI Series Seal Replacement Parts (EPT)



			1206, 1506, 2506			1206, 1506, 2506		
			1207, 1507 2007	2507, 3007, 4075, 4007, 5007		1207, 1507 2007	2507, 3007, 4075, 4007, 5007	
				2508			2508	
			1209C 2009C 2509C	1509, 2009, 2009C, 2509, 2509C, 3009, 4009, 5009, 5095, 6009		1209C 2009C 2509C	1509, 2009, 2009C, 2509, 2509C, 3009, 4009, 5009, 5095, 6009	
		2510C	2510		2510C	2510		
				1511, 2511, 3011, 4011, 4011C 5011, 6011			1511, 2511, 3011, 4011, 4011C 5011, 6011	
				2513, 3013 4013	5013, 6013		2513, 3013 4013	5013, 6013
ITEM	NO			BEARING FRAME			BEARING FRAME	
	REQ,	DESCRIPTION	Н	J	L	Н	J	L
	, LQ,			HANICAL DESIGN	(125#)		ANICAL DESIGN (2	
9		GASKET (CASING)	SEE PAGE 1	SEE PAGE 1	SEE PAGE 1	SEE PAGE 1	SEE PAGE 1	SEE PAGE 1
10		SLEEVE (SS)	953-1118RP	953-1170RP	953-1172RP	953-1892RP	953-1891RP	953-1890RP
10	1	SLEEVE (BRZ)	953-1119RP	953-1171RP	953-1173RP	953-1861RP	953-1887RP	953-1888RP
11		SEAL (TYPE B)	951 – 3157RP	951-3158RP	951-2966RP	951 – 3766RP	951-5158RP	951-5151RP
11	1	SEAL (TYPE D)	951-3159RP	951-3160RP	951-2967RP	951 – 3781RP	951-5159RP	951-5152RP
11		SEAL (TYPE E)	951-3161RP	951-3162RP	951-2968RP	951-3782RP	951-5160RP	951-5153RP

951-5277RP

951-3065RP

953-1549-14RP

953-1549-15RP

953-1549-16RP

953-1549-4BRP | 953-1549-14BRP

953-1549-5BRP 953-1549-15BRP

953-1549-6BRP | 953-1549-16BRP

5<u>92-525RP</u>

900-043RP

953-1549-7RP

953-1549-7BRP

953-1549-8RP

953-1549-8BRP

953-1549-9RP

951-3042RP

951-3040RP

953-1549-10RP

953-1549-10BRP

953-1549-11RP

953-1549-11BRP

953-1549-12RP

953-1549-9BRP | 953-1549-12BRP | 953-1549-19BRP

951-5277RP

951-3065RP

953-1549-17RP

953-1549-17BRF

953-1549-18RP

953-1549-18BRP

953-1549-19RP

-698 REV J

40

40

40

40

SLEEVE "O"-RING

DEFLECTOR

SEAL KIT (TYPE B) SS

SEAL KIT (TYPE E) SS

(TYPE B) BRZ

(TYPE D) BRZ

SEAL KIT (TYPE E) BRZ 953-1549-3BRP

(TYPE D) SS

SEAL KIT

SEAL KIT

SEAL KIT

592-525RP

900-043RP

953-1549-1RP

953-1549-1BRP

953-1549-2RP

953-1549-2BRP

953-1549-3RP

951-3042RP

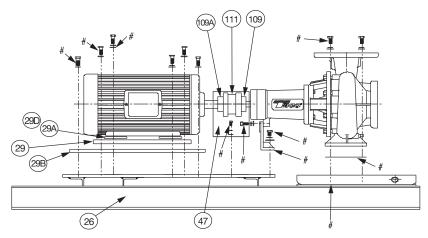
951-3040RP

953-1549-4RP

953-1549-5RP

953-1549-6RP

Motor Replacement Parts



SEE FI BASE HARDWARE SPREAD SHEET FOR ALL PUMPS

NOTE: INCLUDE 'RP' AT END OF P/N

SEE FI BASE HARDWARE SPREAD SHEET FOR ALL PUMPS

NOTE: INCLUDE 'RP' AT END OF P/N

- 11																,
_	NO. RED.	DESCRIPTION		FI 1509 MOTOR FRAMES (NEMA STD.) "T"												
I NU.	KEŲ.	acount nam	56	143T	145T	182T	184T	213T	215T	254T	256T	284TS	286TS	324T	326T	364T
47	1						951-3076						951-3079			-
109	1						953-2437						953-2450			-
109A	1	MTR. COUPLER HALF	953-2431	953-2433	953-2433	953-2435	953-2435	953-2437	-				953-2452			-
111	1	COUPLER INSERT	953-2430	953-2430	953-2430	953-2430	953-2430	953-2430	-	953-2438	953-2438	953-2438	953-2446	953-2446	1	-
*	1						953-1914						953-1915			-
26	1	BASE	953-2360	953-2361	953-2360	953-2360	953-2360	953-2360	-	953-2353	953-2353	953-2353	953-2353	953-2353	-	-
29	2		951-5202					-	-	951-5206	951-5206			-	-	-
29B	2	SPACER (2ND) MOTOR	951-5203	951-5201	951-5201	-	-	-	-			-	-	-	-	-
29A	4	SPACER RD (1ST) MOTOR				953-2228	953-2228					953-2229	953-2229			
29D	4	SPACER RD (2ND) MOTOR								953-2228	953-2228					

ITEM		DESCRIPTION		FI 3009 MOTOR FRAMES (NEMA STD.) "T"												
NO.	REQ,	BESONII FIGIT	145T	182T	184T	213T	215T	254T	256T	284T	286TS	324TS	326TS	364TS	365TS	405TS
47	1			951-3076					-				951-3577			
109	1			953-2437									953-2458			
109A	1			953-2435												953-2472
111	1			953-2430												953-2464
*	1			953-1914									953-1916			
26	1			953-2361	953-2361	953-2361	953-2361	953-1716	ı				953-2269	953-2269	953-2269	953-2045
29	2	SPACER (1ST) MOTOR	951-5202			ı	ı	-	ı	-	953-1720			-	ı	-
29B	2	SPACER (2ND) MOTOR	951-5201		-	1	1	-	-	-	-	-	-	-	-	-
29A	4	SPACER RD (1ST) MOTOR		953-2228	953-2228							953-2229	953-2229			

	ITEM NO.	NO. REQ.	DESCRIPTION	FI 5009 MOTOR FRAMES (NEMA STD.) "T"													
	INU.	REQ.		145T	182T	184T	213T	215T	254T	256T	28 4 T	286T	324T	326T	3 6 4T	365T	365T
	47	1	COUPLER GUARD							951-3574	-	-	-	-	-	-	-
	109	1	PUMP COUPLER HALF	-	953-2437	953-2437	953-2437	953-2437	953-2443	953-2450	-	-	-	-	_	-	-
	109A	1	MTR. COUPLER HALF	-	953-2435	953-2435	953-2437	953-2437	953-2445	953-2452	-	-	-	-	-	-	-
	111	1	COUPLER INSERT							953-2446	-	-	-	-	-	-	-
\geq	*	1	OSHA COUPLER GUARD		953-1915						-	-	-	-	-	-	-
꿆	26	1	BASE	-	953-2266	953-2266	953-2266	953-2266	953-2266	953-2266	-	-	-	-	-	-	-
27	29	2	SPACER (1ST) MOTOR	-	951-5210	951-5210	951-5204	951-5204			-	-	-	-	-	-	-
1-7	29B	2	SPACER (2ND) MOTOR	-	-	-	-	-	-	-						-	-
¥	29A	4	SPACER RD (1ST) MOTOR						953-222B	953-2228							



Printed in USA Copyright 2013 TACO, Inc.